



Term: Spring 2.

Teacher & Year Group: Miss Newton, Class 3-4.

Week 5.



#### Home Learning

Hi Class 3-4 🕲,

I hope you have had an amazing Easter and have been enjoying the beautiful weather we have had.

I have attached some more activities to have a go at whilst you're at home.

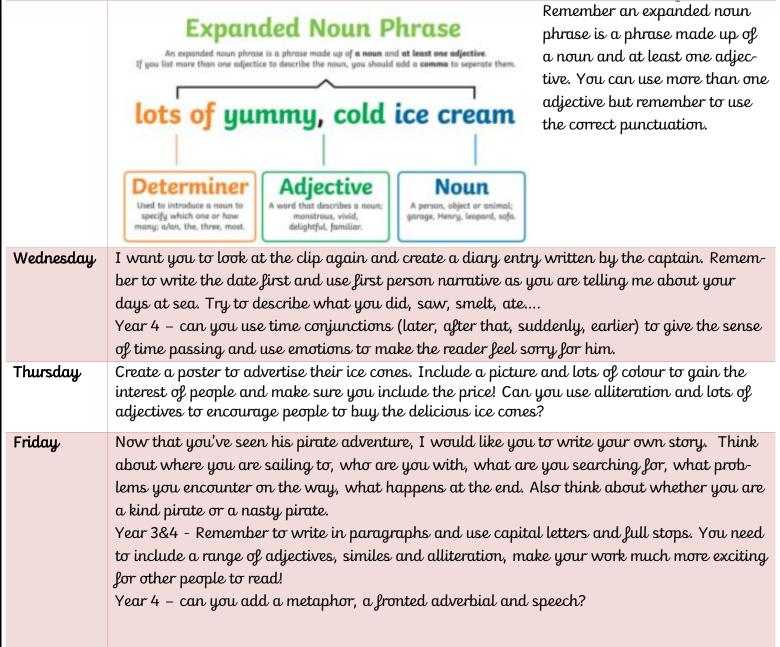
Hope to see you all soon!

Miss Newton.

		Daily Activities.
English	Monday	Watch the clip <a href="https://youtu.be/usMEVqz4CrU">https://youtu.be/usMEVqz4CrU</a> 'Penguins make bad pirates'. I would like you to create a story board using 8 pictures and write some descriptive sentences about each below each picture, I have included a template in this pack.  Make sure you watch the video and plan each picture so you have 8 picture to retell the whole story. Use adjectives and conjunctions in your sentences.  Year 4 – can you use a fronted adverbial in each description?
	Tuesday	Today I would like you to have a think about what you think makes a good pirate, think about their appearances and what they usually do during their adventures. Can you now create your own pirate? Draw a picture, give him a name and write a few details about him. I have included a template in this pack.  Year 4- can you include expanded noun phrases and describe thoughts and feelings of the pirate?











- <b>n</b> <sub>W</sub>	Remember you need to keep practising your spellings on Spelling Shed, go on to 'web game' and click on stages 3&4. I will also include spellings in this pack for you.
	Alongside your English work I have included grammar activities and a reading comprehension. Try your best
	to complete as much as your can 😊
	Spelling Shed  Spelling Shed  Spelling Shed  Stept   12  Stept   1
Maths	There is a selection of activities to complete below looking at shape, multiplication, time and many other areas we have already covered in class.
	Try your best to complete as much as you can 😉
Science	As we have been looking at Electricity I would like you to have a little think about the dangers of using electricity and identify them in the picture. You can either circle the hazards or write them down in your Home learning books.
	There is a link here to show you some dangers of electricity <a href="https://www.bbc.co.uk/bitesize/clips/z8x2tfr">https://www.bbc.co.uk/bitesize/clips/z8x2tfr</a>
Geography	Use the internet and any knowledge you already have about Cologne, Germany and the River Rhine and then write a Trip advisor style review about the destination. You can draw pictures as well as writing about the best things to do and see there. You could also include a little map and don't forget to colour in the stars, 1 being not a very good place to visit and 5 being the best.





tland-Made by Lodgigina Natalga VancyBingradosty.ru

Can you create your own flower art using bits and bobs from around the house?

You could try and make a flower reef like the picture using the bottom of an egg carton.

Art

P.E



Every morning at 9am, Joe Wicks streams a live PE lesson. It is 30minutes long, if you don't tune it at that time you can access it at any time on his YouTube channel, follow the link above.









## <u>English – Tuesday</u>

## **Character Description**

Character's Name:			
Character's Name:		What do they look	t like?
Circle the <b>three</b> best w	vords to describe the	character's personality:	:
calm	aggressive	daunting	idiotic
wicked	polite	sinister	irresponsible
friendly	ambitious	fiery	cheery
shy	deceptive	anxious	calamitous
grateful	modest	self-assured	awkward
reckless	serious	gentle	honest
thoughtful	lively	lazy	despondent
Describe how these pe	rsonality traits affec	t their actions:	





# Spellings - Year 3

Stage: 3	Adding the suffix '-ally'	which is used instead of '-ly' when the root word ends in '-ic.'
List: 22	Name:	TE COMPAGE
63		Match the spelling with the definition
Spelling	gs	To do something without thinking
basicall	У	To do something in a theatrical or dramatic manner
frantico	ally	In a way that relates to strong feelings
dramati	ically	When something is linked to the past
historic	ally	To put something simply
nationa	lly	To do something in a traditional way
emotio	nally	To do sometiming in a traditional way
<mark>acci</mark> den	tally	To do something in a panicked way because of fear
automa	itically	When something unplanned happens
traditio	nally	When something is done for a particular reason
specific	cally	Something that relates to a whole country





## <u>Spellings – Year 4</u>

Stage: 4	The suffix '-cian' used instead of '-sion' when the root word ends in 'c' or 'cs'	
List: 22	Name:	



### Spellings musician

magician

electrician

politician

mathematician

technician


optician

beautician

physician

dietician

#### Match each spelling with the job pictured.



## Grammar – Year 3.



#### Section 1

Mr Whoops has made TWO clumsy spelling mistakes in his sentence. Can you underline them and correct them?

During my literacy lesson, I wrote a sentance that ended with a qwestion mark.

#### Section 3

Underline all the verbs in this sentence:

Rebecca sat down on the chair and folded her arms.



#### Section 5

Can you think of a compound noun to match each definition?

An event that happens once a year to celebrate when you were born:

A witch might ride on one of these:

#### Section 2

Can you add an adjective to this sentence?

The \_\_\_\_\_\_ swimmer glided through the water.



#### Section 4

Tick the sentence that is a command.

Have you been at school today?

I won an award at the gymnastics competition.

Get to bed straight away.



#### Section 6

Ch	oose	α	vov	rel.	Write	the	name
of	αn	ani	mal	beg	jinning	with	your
cho	osen	lette	r.				





#### Grammar – Year 4

#### Section 1

Circle ALL the prepositions in this sentence.

During the summer, the sheep graze in the fields near the coast.



#### Section 4

Mr Whoops has accidentally jumbled up one of his Y3/Y4 spelling words. Can you help him to unjumble it? (Clue: It's a noun!)

barryil

#### Section 2

Look at the pairs of words within the brackets. Circle the correct word to fit the sentence:

"(Quiet/Quite) class 12!" yelled Mrs Green. "This spelling test is (quiet/quite) important."



#### Section 5

Change these adjectives into adverbs. The first one is done for you.

terrible - terribly

sensible \_\_\_\_\_

noble

#### Section 3

Circle the conjunction in this sentence.

The man jogged down the road before stopping for a drink.

#### Section 6

Underline the subordinate clause in this sentence.

The family stood safely behind the barriers to watch the fireworks because they can be dangerous.





#### Comprehension

# THE TALE OF PETER RABBIT

by Beatrix Potter, adapted by Twinkl



nce upon a time there were four little Rabbits, and their names were Flopsy, Mopsy, Cottontail, and Peter. They lived with their Mother in a sand-bank, underneath the root of a very big fir-tree.

"Now, my dears," said old Mrs. Rabbit one morning, "you may go into the fields or down the lane, but don't go into Mr. McGregor's garden: your Father had an accident there; he was put in a pie by Mrs. McGregor."

"Now run along, and don't get into mischief. I am going out." Then old Mrs. Rabbit took a basket and her umbrella, and went through the wood to the baker's. She bought a loaf of brown bread and five currant buns.

Flopsy, Mopsy, and Cottontail, who were good little bunnies, went down

the lane to gather blackberries; but Peter, who was very naughty, ran straight away to Mr. McGregor's garden, and squeezed under the gate! First he ate some lettuces and some French beans; and then he ate some radishes; and then, feeling rather sick, he went to look for some parsley. But round the end of a cucumber frame, whom should he meet but Mr. McGregor!





#### The Tale of Peter Rabbit

Mr. McGregor was on his hands and knees planting out young cabbages, but he jumped up and ran after Peter, waving a rake and calling out, "Stop thief!"

Peter was most dreadfully frightened; he rushed all over the garden, for he had forgotten the way back to the gate. He lost one of his shoes among the cabbages, and the other shoe amongst the potatoes. After losing them, he ran on four legs and went faster, so that I think he might have

got away altogether if he had not unfortunately run into a gooseberry net, and got caught by the large buttons on his jacket. It was a blue jacket with brass buttons, quite new. Peter gave himself up for lost, and shed big tears; but his sobs were overheard by some friendly sparrows, who flew to him in great excitement, and implored him to exert himself. Mr. McGregor came up with a sieve, which he intended to pop upon the top of Peter; but Peter wriggled out just in time, leaving his



jacket behind him and rushed into the toolshed, and jumped into a can. It would have been a beautiful thing to hide in, if it had not had so much water in it. Mr. McGregor was quite sure that Peter was somewhere in the tool shed, perhaps hidden underneath a flowerpot. He began to turn them over carefully, looking under each.

Presently Peter sneezed, "Kertyschoo!"

Mr. McGregor was after him in no time, and tried to put his foot upon Peter, who jumped out of a window, upsetting three plants. The window was too small for Mr. McGregor, and he was tired of running after Peter. He went back to his work. Peter sat down to rest; he was out of breath and trembling with fright, and he had not the least idea which way to go. Also he was very damp with sitting in that can.



#### The Tale of Peter Rabbit

Quite close to him, he heard the noise of a hoe - scr-r-ritch, scratch, scratch, scritch. The first thing he saw was Mr. McGregor hoeing onions. His back was turned towards Peter, and beyond him was the gate! Peter got down very quietly off the wheelbarrow, and started running as fast as he could go, along a straight walk behind some blackcurrant bushes. Mr. McGregor hung up the little jacket and the shoes for a scarecrow to frighten the blackbirds. Peter never stopped running or looked behind him till he got home to the big fir-tree. He was so tired that he flopped down upon the nice soft sand on the floor of the rabbit-hole, and shut his eyes. His mother was busy cooking; she wondered what he had done with his clothes. It was the second little jacket and pair of shoes that Peter had lost in a fortnight!

I am sorry to say that Peter was not very well during the evening. His mother put him to bed, and made some camomile tea; and she gave a dose of it to Peter!

"One table-spoonful to be taken at bed-time."

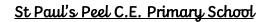
But Flopsy, Mopsy, and Cottontail had bread and milk and blackberries for supper.



1. What were the names of the four little rabbits?
2. What happened to Peter Rabbit's father?
3. Why were the rabbits left alone?
4. Find and copy a phrase which tells the reader that Flopsy, Mopsy and Cottontail were well behaved.
5. Where did Flopsy, Mopsy and Cottontail go after their mother had left?



6. In paragraph 4, what does the phrase feeling re	ather sick imply about Peter?
<ol><li>Look at the paragraph beginning Peter was mo Choose another phrase in the text that creates a fee</li></ol>	
8. Look at the paragraph beginning Mr. McGrego Find and copy three phrases or sentences that show	w that Peter was uncomfortable.
1 2	
3	
<b>9.</b> Match the following pieces of lost clothing to the	places where they were left.
first shoe	gooseberry net
second shoe	in the cabbages
blue jacket with brass buttons	amongst the potatoes





	Peter sneezed.	$\bigcirc$
	Peter left his clothes behind in the garden.	
	Once upon a time there were four little Rabbits.	1
	Peter ran to Mr. McGregor's garden.	
	Peter had camomile tea in bed.	
	Mr. McGregor was hoeing some onions.	
	Mrs Rabbit went through the wood to the baker's.	
。。。 How d	oes Peter Rabbit's mother react to the state of her son?	
	it ways is Peter Rabbit a hero?	



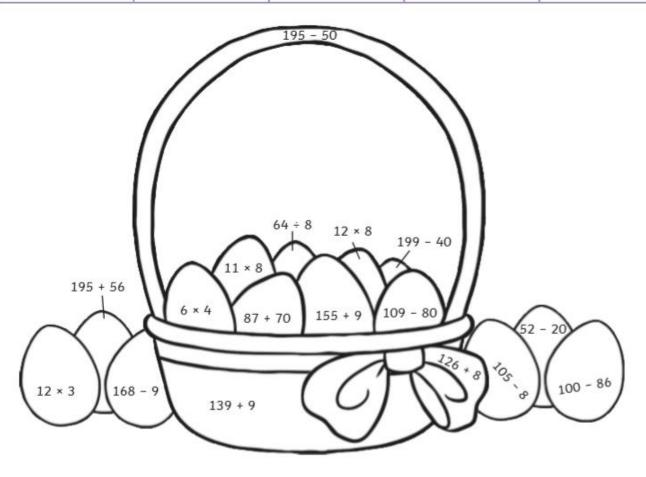


#### <u>Maths</u>

## **Springtime Colour by Calculations**

Solve the calculations and use the key to colour each part of the spring-themed picture.

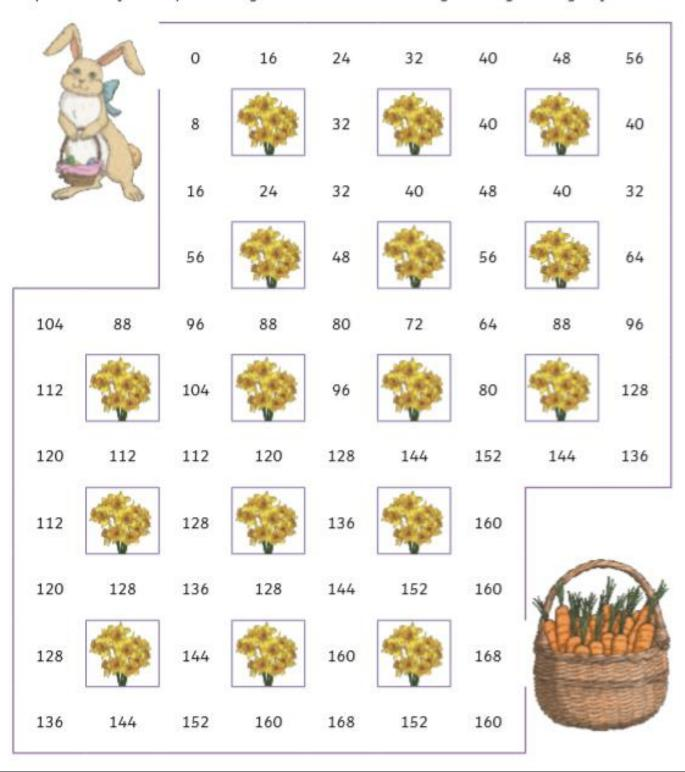
yellow	orange	purple	pink	brown	green	blue
1-30	31-60	61-100	101-140	141-150	151-160	>161





## Counting in 8s Spring Maze

Help the rabbit find the path through the maze to the carrots by counting on in eights from zero.





## Springtime I Spy and Calculate

Count the spring-themed objects and then solve the calculations.



*	Number of flowers:	Number of petals on each flower:	Number of petals in total:
	Number of baskets:	Number of eggs in each basket:	Number of eggs in total:
<b>E</b>	Number of groups of Easter eggs:	Number of Easter eggs in each group:	Number of Easter eggs in total:
2mg	Number of lambs:	Number of legs on each lamb:	Number of legs in total:
<b>9</b>	Number of cakes:	Number of eggs on each cake:	Number of eggs in total:

#### Challenge

Eli works out that there are 16 rabbit ears in a picture. How many rabbits were there? What calculation did you use to find the answer?



## Multiplication and Division Facts Spring Mosaic

#### Multiplication 3×, 4× and 8× tables

Solve the maths problems to reveal the hidden picture. Each answer has a special colour:

3, 4, 6, 9, 15, 21, 27, 36 or 56 = blue

24, 32, 33, 40 or 48 = green

8, 12, 16, 20 or 30 = purple

28, 64, 72 or 80 = yellow

3 × 1	12 × 3	1 × 4	3 × 4	8 × 1	4 × 3	5 × 3	9 × 4	3 × 3
7 × 3	3 × 5	4 × 2	4 × 5	5 × 4	10 × 3	8 × 2	4 × 9	3 × 12
4 × 1	4 × 5	5 × 4	1 × 8	7 × 4	5 × 4	3 × 10	2 × 4	5 × 3
2 × 3	8 × 7	3 × 10	2 × 4	2 × 8	4 × 3	2 × 4	7 × 3	4 × 9
4 × 9	1 × 3	3 × 3	4 × 3	4 × 4	3 × 10	3 × 3	4 × 1	3 × 2
3 × 2	9 × 3	3 × 12	3 × 7	8 × 3	3 × 1	12 × 3	1 × 4	12 × 3
4 × 12	3 × 11	5 × 3	9 × 4	4 × 6	7 × 3	3 × 3	6 × 8	8 × 4
6 × 4	6 × 8	5 × 8	3 × 9	4 × 10	1 × 3	8 × 5	11 × 3	3 × 11
3 × 9	10 × 4	3 × 8	7 × 8	6 × 8	2 × 3	12 × 4	10 × 4	3 × 3
7 × 8	12 × 3	1 × 4	4 × 8	8 × 6	4 × 6	8 × 7	5 × 3	9 × 4



## Spring Code Breaker

Solve the calculations and use the code breaker to spell out the spring-themed words.

Α												
26	25	24	23	22	21	20	19	18	17	16	15	14

N	0	P	Q	R	s	Т	U	V	W	Х	Υ	Z
13	12	11	10	9	8	7	6	5	4	3	2	1

	Answer	Letter
5 × 5		
260 ÷ 10		
2 × 4		
Double 8		
11 × 2		
1/2 of 14		

	Answer	Letter
6 × 4		
65 - 46		
9 × 2		
½ of 48		
4 × 4		
64 ÷ 8		

	Answer	Letter
11 × 2		
100 ÷ 5		
5 × 4		
32 ÷ 4		



	Answer	Letter
3 × 5		
Double 13		
7 × 2		
5 × 5		

	Answer	Letter
38 ÷ 2		
48 ÷ 4		
56 ÷ 8		
3 × 8		
72 ÷ 8		
3 × 4		
40 ÷ 5		
24 ÷ 3		
½ of 50		
48 ÷ 8		
130 ÷ 10		

	Answer	Letter
100 - 75		
18 ÷ 3		
26 ÷ 2		
100 - 87		
16 ÷ 8		



## **Easter Holiday Time!**





What time did the children get up?





What time did the children set off for the farm park?





What time did the children stop for breakfast?





What time did the children arrive at the farm park?





Draw the hands on the clock to show what time the children had lunch at the cafe.





The egg hunt started at five minutes to three. Draw the hands on the clock to show this time.





The clock shows what time the children went to see the lambs being fed. They came out of the barn after half an hour. Draw the hands on the clock to show when the lamb feeding finished.



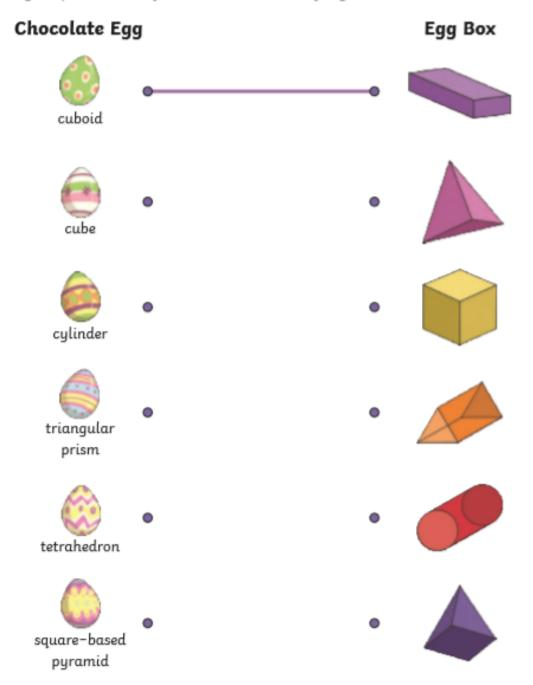


The clock shows what time the children began their journey home. It took 2 hours and 15 minutes. Draw the hands on the clock to show when they got home.



## **Egg Boxes**

These Easter eggs all need to be packaged in different boxes. Can you match the Easter egg to the correctly shaped box? The first one has been done for you.



#### Challenge

Pick one of the Easter eggs and look at its box. Can you describe the properties of the 3D box to a partner and ask them to work out which egg you have chosen?





#### Mental Maths - Year 3.

#### Section 1

Write the next numbers in the sequence:

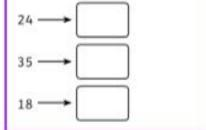
		r —		 	
53	63	73	83		

#### Section 3

Use partitioning to add these numbers together.

#### Section 4

Double these numbers.



#### Section 5

What do you need to add to these numbers to make 100?

40 +

## Section 2

Circle the largest numbers in these pairs:


256 or 265

734 or 744

312 or 321

#### Section 6

A pizza is cut into 12 slices. If half of it is eaten,



#### Section 7

Total the coins.

#### Section 8

How many minutes in an hour?



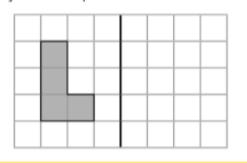




#### Mental Maths - Year 4.

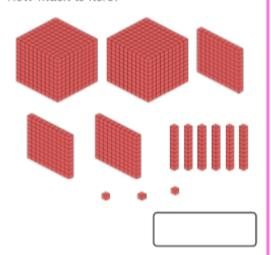
#### Section 1

Reflect the shape in the line.



#### Section 2

How much is here?



#### Section 3

Fill in the missing number:

#### Section 4

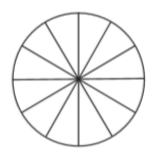
Order these numbers smallest to largest.

5866 5678 5896 5687 5750

smallest		largest

#### Section 5

Colour half the circle then write the equivalent fraction to  $\frac{1}{2}$ .



$$\frac{1}{2} = \frac{1}{12}$$

#### Section 6

Tickets to the cinema are £9 per adult and £7.25 for teenagers. How much would it cost for 3 adults and 2 teenagers?



#### Section 7

Write the missing numbers in the boxes.

1000 less		1000 more
	8014	


#### Section 8

What is missing from these statements?



#### Science

## **Spot the Electrical Dangers!**



Oh dear! This kitchen doesn't look very safe! How many electrical dangers can you find and circle?

Use your ideas from the picture to write a list of electrical safety rules for your home or classroom.

The first rule has been done for you.

1.	Do not use electricity near water.
2.	<del></del>
3.	
4.	
5.	
6.	



#### <u>Geography</u>



ts Barcelona Reviews, Catal	Ionia							
Barcelona + Hotels		s Restaurants	Things to Do	Best of 2013	Trending	More *	Write a	
Location name								
Title of review			_^>	**	\\	/	_	
				WI	V 2	SZ	1	
	Image			Ir	nage			
Description of the a	irea							



Negative things about the area						
Good things about the area						
**						
Tips for people who decide to go there						